FIRST FLOOR

The contractor is to check all dimensions on site and inform the contract administrator/project manager of any discrepancies.

All work is to comply in every aspect with the Building Regulations, Codes of Practice and British Standards.

This drawing is to be read in conjunction with all other contract drawings and specifications. This drawing is copyrighted and must not be reproduced in any format or disclosed to any third party without the written consent of Tuffin Ferraby Taylor LLP.

SAFETY, HEALTH AND ENVIRONMENTAL INFORMATION IN ADDITION TO THE HAZARDS / RISKS NORMALLY ASSOCIATED WITH THE TYPES OF WORK DETAILED ON THIS DRAWING, NOTE THE FOLLOWING:

CONSTRUCTION

IT IS ASSUMED THAT ALL WORKS MUST BE CARRIED OUT BY A COMPETENT CONTRACTOR WORKING, WHERE APPROPRIATE, TO AN APPROVED METHOD STATEMENT

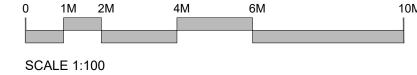
SIGNIFICANT HAZARD
HAZARD

CLIENT ---PROJECT Unit 5 Sopwith Park, Concorde Close DRAWING Existing Floor Plans



SCALE @ A1 1:100 PROJECT No. DRAWING No. REV
211803 01 -

w: www.tftconsultants.com



SCALE 1:100

The contractor is to check all dimensions on site and inform the contract administrator/project manager of any discrepancies.

This drawing is copyrighted and must not be reproduced in any format or disclosed to any third party without the written consent of Tuffin Ferraby Taylor LLP.

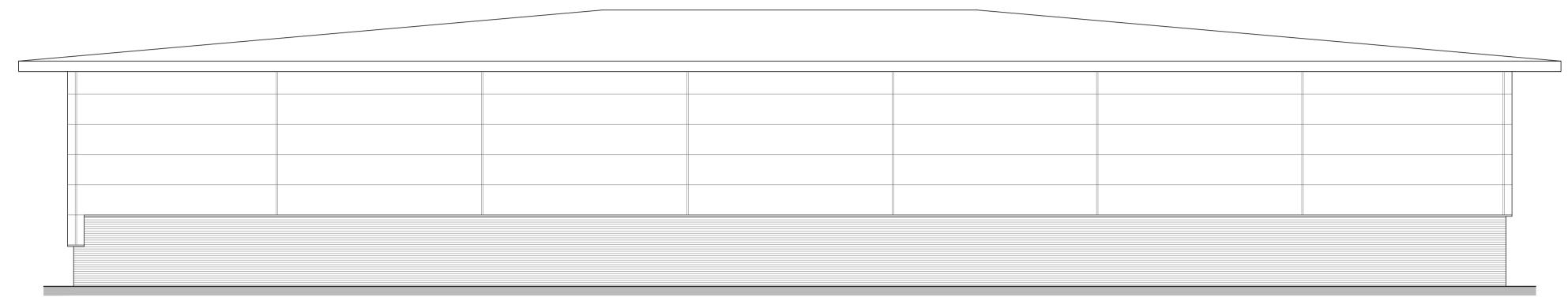
SAFETY, HEALTH AND ENVIRONMENTAL INFORMATION IN ADDITION TO THE HAZARDS / RISKS NORMALLY ASSOCIATED WITH THE TYPES OF WORK DETAILED ON THIS DRAWING, NOTE THE FOLLOWING:

IT IS ASSUMED THAT ALL WORKS MUST BE CARRIED OUT BY A COMPETENT CONTRACTOR WORKING, WHERE APPROPRIATE, TO AN APPROVED METHOD STATEMENT

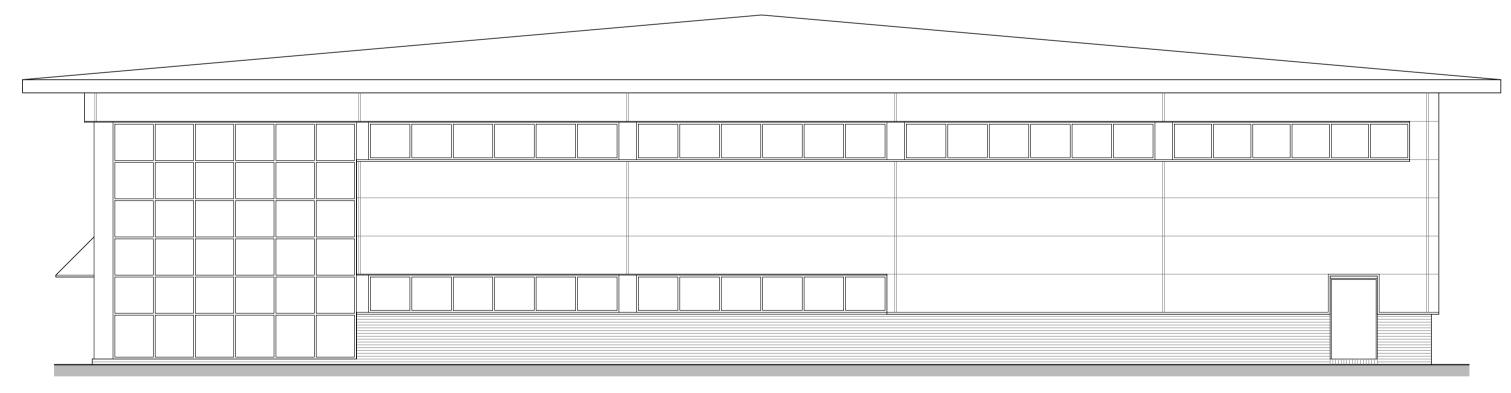
SIGNIFICANT HAZARD

HAZARD

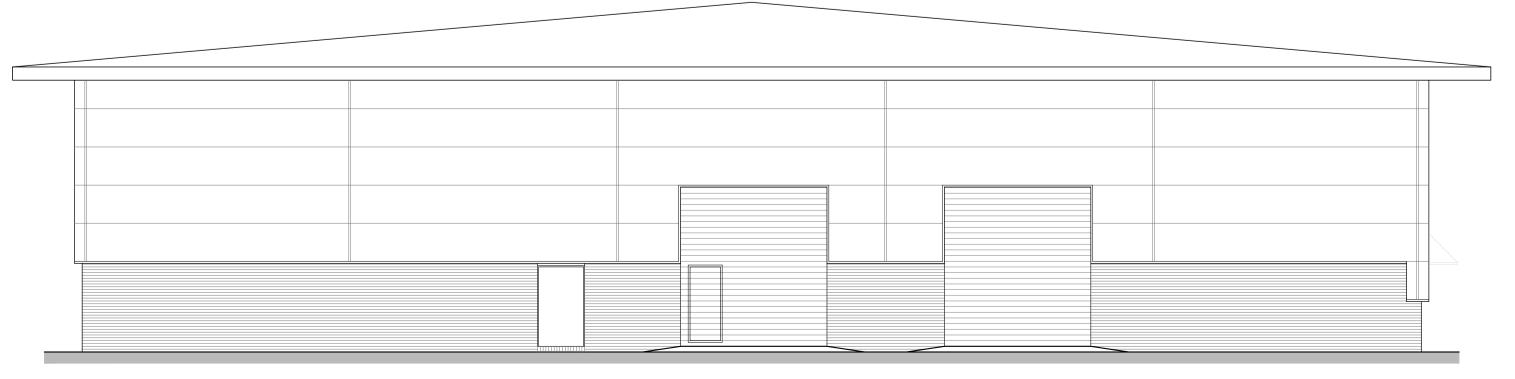
WEST ELEVATION



EAST ELEVATION



SOUTH ELEVATION

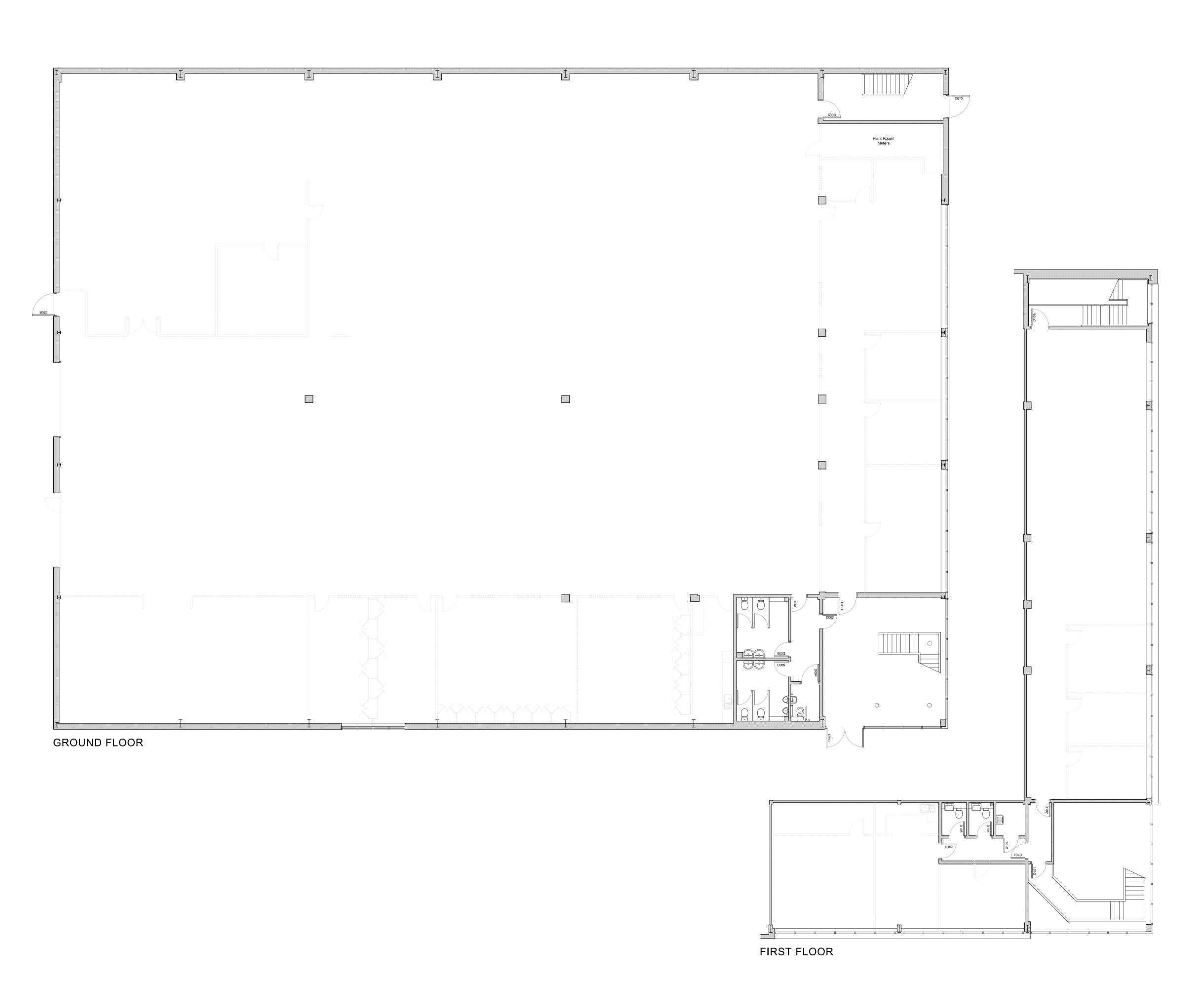


NORTH ELEVATION

CLIENT ---PROJECT Unit 5 Sopwith Park, Concorde Close DRAWING Existing Elevations



w: www.tftconsultants.com



SAFETY, HEALTH AND ENVIRONMENTAL INFORMATION
IN ADDITION TO THE HAZARDS / RISKS NORMALLY ASSOCIATED WITH THE TYPES OF WORK DETAILED ON THIS DRAWING, NOTE THE FOLLOWING:
CONSTRUCTION

IT IS ASSUMED THAT ALL WORKS MUST BE CARRIED OLD COMPETENT CONTRACTOR WORKING, WHERE APPROXIMATION OF THE PROPERTY OF THE PROP

COMPETENT CONTRACTOR WORKING, WHERE APPROPRIATE, TO APPROVED METHOD STATEMENT

SIGNIFICANT HAZARD

HAZARD

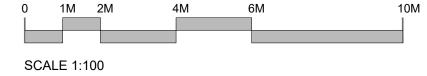
CHECKED BY:

CLIENT --PROJECT Unit 5 Sopwith Park, Concorde Close
DRAWING Proposed Floor Plans





w: www.tftconsultants.com



0 1M 2M 4M 6M 10M SCALE 1:100 <u>Disclaimer</u>

This drawing should not be scaled.

The contractor is to check all dimensions on site and inform the contract administrator/project manager of any discrepancies.

This drawing is to be read in conjunction with all other contract drawings and specifications.

This drawing is copyrighted and must not be reproduced in any format or disclosed to any third party without the written consent of Tuffin Fernaby Taylor LLP.

rev date details

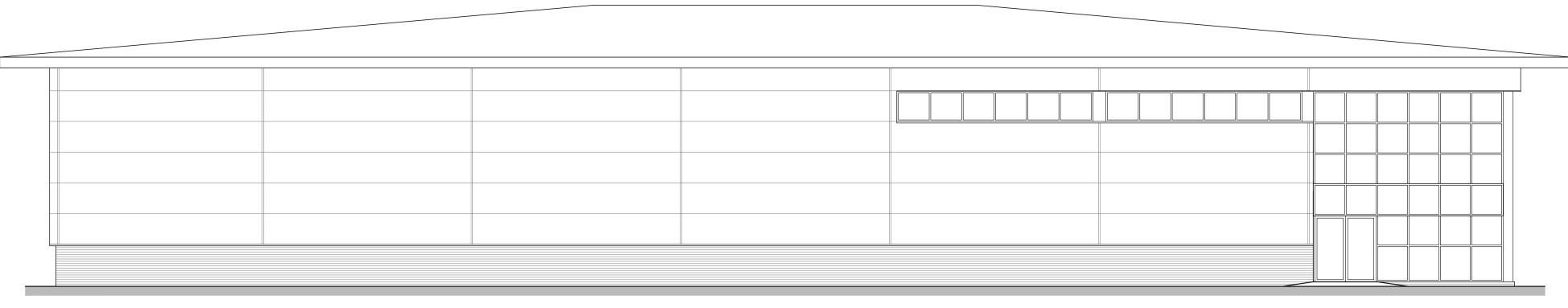
SAFETY, HEALTH AND ENVIRONMENTAL INFORMATION
IN ADDITION TO THE HAZARDS / RISKS NORMALLY ASSOCIATED WITH THE TYPES OF WORK DETAILED ON THIS DRAWING, NOTE THE FOLLOWING:

MAINTENANCE / CLEANING / OPERATION

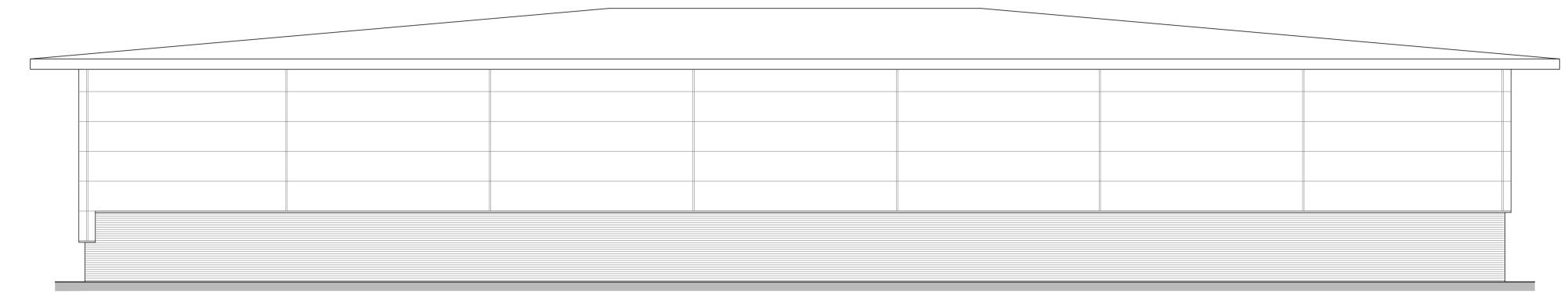
IT IS ASSUMED THAT ALL WORKS MUST BE CARRIED OUT BY A COMPETENT CONTRACTOR WORKING, WHERE APPROPRIATE, TO AN APPROVED METHOD STATEMENT

SIGNIFICANT HAZARD

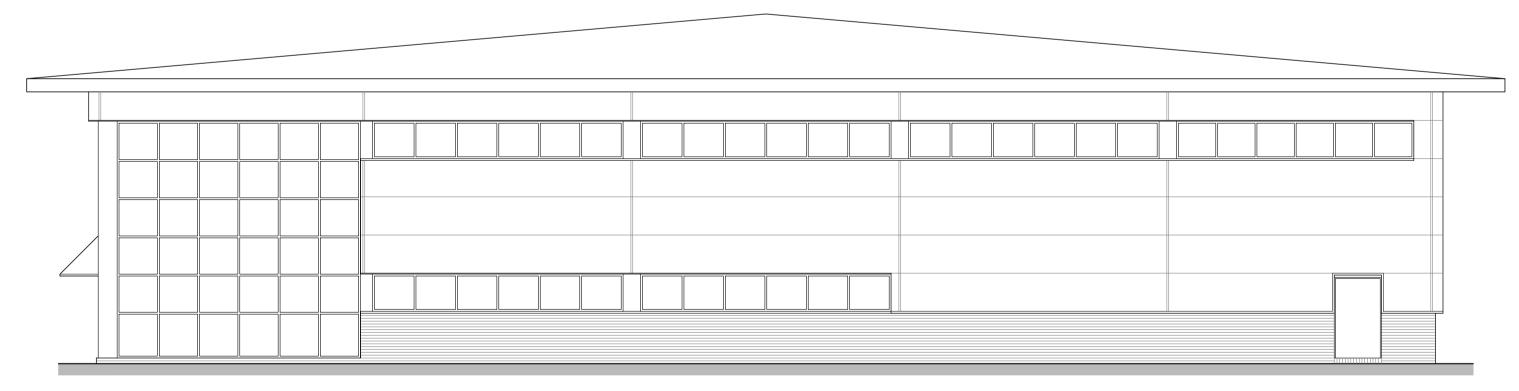
HAZARD



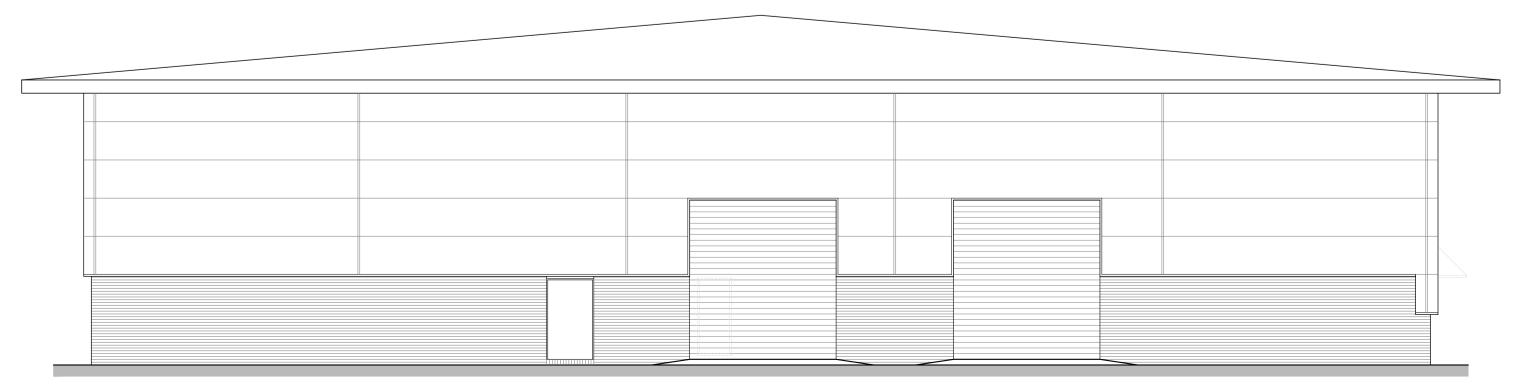
WEST ELEVATION



EAST ELEVATION



SOUTH ELEVATION



NORTH ELEVATION

CLIENT --PROJECT Unit 5 Sopwith Park, Concorde Close
DRAWING Proposed Elevations



SCALE @ A1 1:100